

2Q2023

Result Presentation

Analyst Meeting No.3/2023

10 August 2023



Disclaimer



This presentation contains summary information about GFPT Public Company Limited ("GFPT" or "the Company") and its subsidiaries (jointly the "GFPT Group") as at 30 June 2023 and, unless stated otherwise. The information does not purport to be complete or comprehensive.

This presentation contains forward-looking statements that may be identified by use of words such as "anticipates," "hopes," "expects," "estimates," "intends," "projects," "plans," "predicts," "projects," "aims" or other similar expressions that are used to identify such statements. Forward-looking statements are based on certain assumptions and expectations of future events. No guarantee nor assurance is made that these assumptions and expectations are accurate or will be realized. Such forward-looking statements should be considered with caution, since actual results may differ materially from those expressed or implied by such statements. Among the factors that may cause actual results and experiences to differ from anticipated results and expectations expressed in such forward-looking statements are the following: (i) the effect of, or changes in, general economic conditions of Thailand and other major trading countries such as GDP growth rate, interest rate, foreign exchange rate, import/export restriction, labor wage, and unemployment rate; (ii) fluctuations in cost and availability of inputs and raw materials, such as feed grains (including corn and soybean meal); (iii) market conditions for finished products, including competition from other global and domestic food processors, changes in domestic and international demand of chicken products and alternative protein products, supply and pricing of competing products and alternative proteins, and changes in consumer preference and diets; (iv) outbreak of a livestock disease such as avian influenza (AI), which could have an adverse effect on livestock we own, the availability of livestock we purchase, consumer perception of certain protein products or our ability to access certain domestic and foreign markets; (v) issues related to food safety, including costs resulting from product recalls, regulatory compliance and any related claims or litigation; (vi) impacts on our operations caused by factors and forces beyond our control, such as political uncertainty, changes in government and public policy, riot, natural disasters, fire, flood, bioterrorism, pandemics or extreme weather; (vii) compliance with and changes to regulations and laws (both domestic and foreign), including changes in accounting standards, tax laws, environmental laws, agricultural laws and occupational, health and safety laws, and (viii) those factors listed under "Risk Factors" included in our Annual Report or 56-1 Report for the period ended 30 June 2023. However, factors that may affect the performance are not limited to those listed above. The Company undertakes no obligation to publicly update, amend, modify or revise any forward-looking statements, on the basis of any subsequent developments, new information, future events or otherwise.

The information in this presentation were obtained from various external sources which has not verified through any independent source. No representation or warranty, either express or implied, is made regarding the accuracy, completeness, correctness, reliability, or scope of the information and disclaim all responsibility and liability for the information (including, without limitation, liability for negligence).

This presentation is provided for the sole purpose of enhancing understanding of the Company and should not be construed as a legal, tax or investment recommendation or any other type of advice.

The Company does not provide any representation, warranty, endorsement, or acceptance, about opinion or statement of any analysts or other third parties; or the use of any such opinion, or statement of any analysts or other third parties.

Agenda

- > GFPT Profile
- 2Q2023 Financial Results
- > Broiler Industry Outlook
- > 2023 Guidance
- > Q&A
- Appendix:
 - Key Statistics



About **GFPT**

- > GFPT Public Company Limited (TB:GFPT), founded in 1981 with headquarters in Bangkok, Thailand, is one of Thailand's chicken processors and marketers.
- We are specialized in fully vertical integrated chicken production starting from feed mill, grandparent breeder farm, parent breeder farm, broiler farm, chicken processing plant, and further processing plant.
- GFPT provides products and services to customers throughout Thailand and international markets.
- As a fully integrated chicken production, GFPT Group has developed and optimized to drive its business operations to be a responsible food producer with sustainability.



GFPT DRIVING FUTURE

GFPT Group drives our growth cautiously and conservatively.

We realize the importance of production efficiency in our chicken production process in order to produce good quality of chicken meat that comply with international standards and environmentally friendliness.



GFPT'S VISION

"GFPT strives to be a leading chicken meat exporter with its fully vertical integrated chicken production"

MISSIONS

Quality

Enhance product quality to the international standards

Food Safety

Confidence through the traceability system

Innovation

New product development using modern technology

Satisfaction

Attention to the needs of customers

Alliance

Build strong relationship among partners for long term

Expertise

Empowering people to become the expert

Responsibility

Build awareness and responsible to society and environment



Sustainability Development



GFPT supported Sustainable Development Goals (SDGs) which was incorporated in the Company's objectives and operations.







SDGs 6 Clean water and sanitation



SDGs 13 Climate action





SDGs 4 Quality education



SDGs 5 Gender equality



SDGs 8

Decent work and economic arowth



SDGs 10 Reduced inequalities



SDGs 16

Peace justice and strong institutions





SDGs 2 Zero hunger



SDGs 8

Decent work and economic growth

GFPT Awards





Cobb Champion 2021

(Cobb Champion 2021 "Broiler Performance")



Anti – Corruption Certified to be a member of CAC

(Collective Action Coalition)



"Excellent" rating from the CGR

(Corporate Governance Report of Thai Listed Companies)



Thailand Sustainability Investment

(Thailand Sustainability Investment: THSI)



Outstanding Investor Relations Awards 2022

(SET Awards 2022)



Best Investor Relations Awards 2021

(IAA Awards 2021)



GFPT Profile

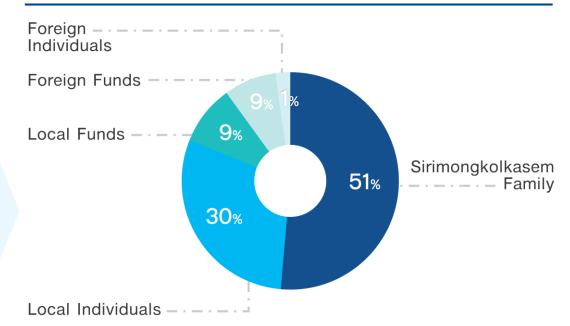


Symbol	GFPT
	SETTHS

Эушьог	SETTHSI
Industry / Sector	Agro & Food Industry / Agribusiness
2022 CG Score Anti – Corruption	Excellent [90 – 100 CG Report Score] Certified to be a member of CAC
Closed Price Average Price 52-week High/Low	THB 12.10 per share (31/07/2023) THB 11.61 per share (2Q 2023) 17.10 / 9.95
Share Outstanding	1,253.82 million share @ 1 Baht per share (9,761 shareholders as of 8 Mar 2023)
Market Cap.	THB 15.17 billion
% Free Float	58.02%
% Foreign Shareholder	9.45% [Limit 49.00%]
Dividend Policy	Not more than 50% of net profit of Company's separated financial statement after deductions of any reserved portion required by law or the Company (with additional conditions)

Shareholding Structure

as of 8 March 2023



Top 5 Shareholders (as of 8 March 2023)

1)	Sirimongkolkasem Family	51.44%
2)	Nichirei Foods Inc.	4.52%
3)	Thai NVDR Company Limited	3.96%
4)	Mr. Anucha Kittanamongkolchai	3.82%
5)	Ms. Wonngarm Kittanamongkolchai	3.19%

Source: www.set.co.th

Group Structure





GFPT
GFPT Public Company Limited
Chicken Evisceration and Processed Food

5 Subsidiaries

2 Joint Ventures



KT | 98.33% Krungthai Food PCL. Feed Mill and Breeder Farm



FKT | 99.99% Krungthai Farm Co., Ltd. Breeder Farm (PS Farm)



GFF | 99.99% GF Foods Co., Ltd. Processed Food







GP | 99.99%

GP Breeding Co., Ltd.

Primary Breeder Farm (GP Farm)

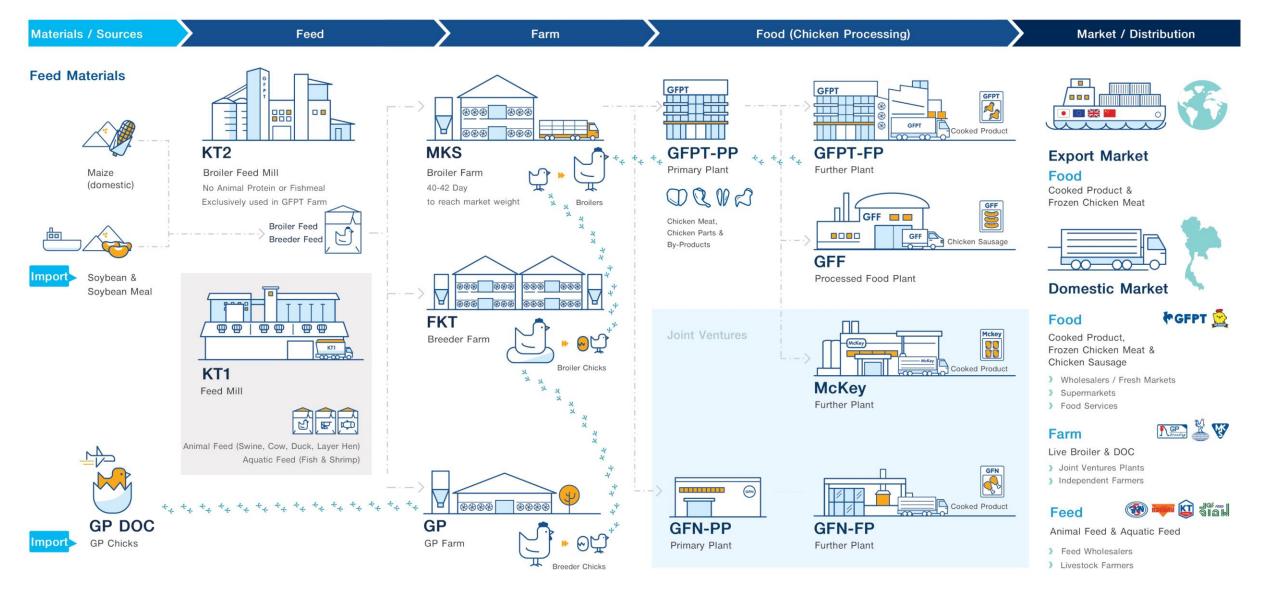


MKS | 99.99% M.K.S. Farm Co., Ltd. Broiler Farm



GFN | 49.00%
GFPT Nichirei (Thailand) Co., Ltd.
Chicken Evisceration and Processed Food

GFPT Fully Vertical Integrated Chicken Production



Timeline





GFPT Initially established

GFPT Listed in SET

1981

1992

Additional Capital Injection in GFN

2012

GFPT: Stock split from THB 10 to THB 1 per share

2010

Invest additional share in KT

2020

Become a Fully Vertical Integration

JV Partnership & Extended Integration & Cook Product

1990

99.99% in **FKT** (Breeder farm)





99.99% in **GFF**

(Sausage plant)







65.00% in KT (Feed mill)



1993

49% in McKey (Further plant)



2003

99.99% in **GP** (GP farm)



49% in GFN (chicken primary plant and



2016

KT2: New feed mill in Chonburi

2008





2017

FKT: Breeder farm expansion



GP: Grandparent farm expansion



GFF: Sausage capacity expansion



McKey: New further processing plant (2nd Plant)



2018

MKS: Broiler farm expansion



2019

FKT: Breeder farm expansion













2022

processing plant (3rd Plant)



GFPT Group Expansion Plan

FGFPT

Future Project

- Second Second
- > GFPT Broiler Farm
 Raising capacity to reach 340,000 birds per day
- > GFPT Further Processing Plant
 Cooked product for export capacity at 24,000 MT per year

Noted: The expansion plan and investment budget can be adjusted depending on change in market condition and future competition.



Product





































Animal Feed [Pig, Layer Hen, Duck, Cow, etc.]



Shrimp Feed



Fish Feed









Cage Free Eggs

DOC

Live Broiler



[Grandparent farm, Breeder Farm, Broiler farm]



Chicken Parts and Meat [Bone-in, Boneless, Cut-up, Marinated]



Cooked Product [Fully Cooked, Par-fried, Breaded, Steamed, Roasted]

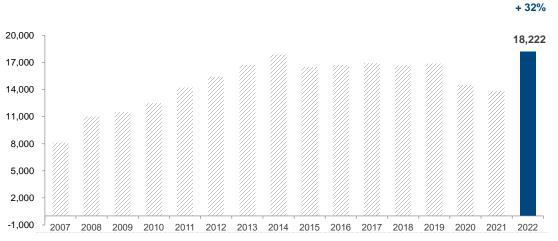


Processed Food [Sausage, Smoke Sausage, Chicken Meatballs]

Y2022 Snapshot

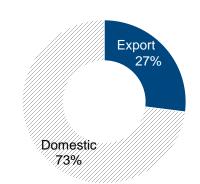


2022 Consolidated Revenue = THB 18.22 billion



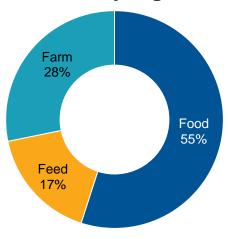
Revenue by Destination

Revenue by Currency

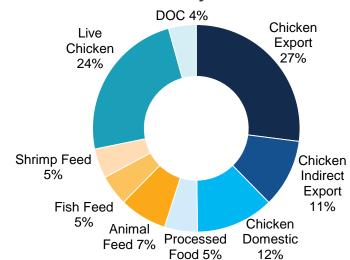




Revenue by Segment



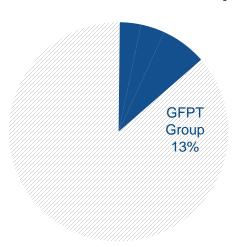
Revenue by Product



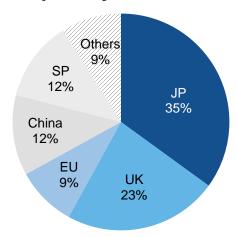
Y2022 Market Position



2nd in Thai Chicken Export



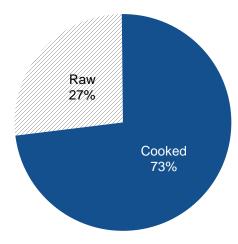
Export by Destination



7th in Thai Chicken Production



Export by Product Type



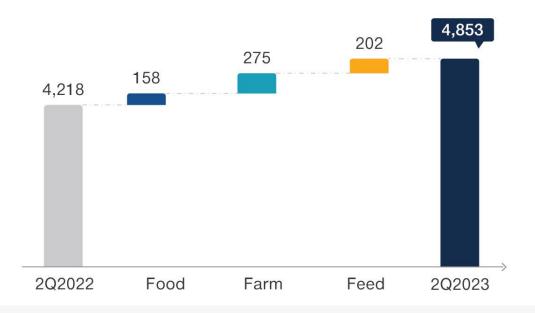


2Q2023 Financial Results

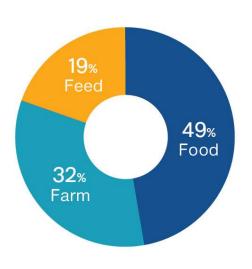
2Q2023 Financial Results



2Q2023 Consolidated Revenue = THB 4.85 billion



2Q2023 Revenue Breakdown by Segment



Business Segment of	2Q2023		2Q2022		Change	
GFPT Group	THB million	%	THB million	%	THB million	%
Food (Chicken Processing)	2,375.93	48.96	2,218.13	52.58	157.80	7.11
Farm	1,559.23	32.13	1,283.97	30.44	275.26	21.44
Feed	917.94	18.91	716.43	16.98	201.51	28.13
Total Sales	4,853.10	100.00	4,218.53	100.00	634.58	15.04

2Q2023 Consolidated Income Statement



(Unit in THB million)	2Q2022	%Sales	2Q2023	%Sales	Change	% Change	
Revenue from sales	4,218.53	100.00%	4,853.10	100.00%	634.58	15.04%	-
Cost of sales	(3,535.09)	(83.80%)	(4,284.45)	(88.28%)	749.36	21.20%	
GROSS PROFIT	683.44	16.20%	568.65	11.72%	(114.79)	(16.80%)	-
Other income	88.01	2.09%	95.22	1.96%	7.21	8.19%	-
Gain (loss) from exchange rate	(3.34)	(0.08%)	39.61	0.82%	42.95	1,287.70%	
Loss from derivative	(27.13)	(0.64%)	(24.77)	(0.51%)	(2.35)	(8.67%)	
Selling & distribution expenses	(176.37)	(4.18%)	(141.65)	(2.92%)	(34.72)	(19.69%)	
Administrative expenses	(196.93)	(4.67%)	(232.72)	(4.80%)	35.79	18.18%	
Profit from operating activities	367.68	8.72%	304.34	6.27%	(63.35)	(17.23%)	
Share of profit from associates	155.48	3.69%	117.60	2.42%	(37.88)	(24.36%)	
Financial costs	(22.54)	(0.53%)	(28.80)	(0.59%)	6.26	27.77%	S
Profit before income taxes expenses	500.62	11.87%	393.13	8.10%	(107.49)	(21.47%)	. (
Income tax expenses	(46.46)	(1.10%)	(42.23)	(0.87%)	(4.23)	(9.10%)	
Profit for the periods	454.16	10.77%	350.90	7.23%	(103.26)	(22.74%)	
Non-Controlling Interests	(0.49)	(0.01%)	(1.98)	(0.04%)	1.48	300.30%	
Net profit for shareholder of GFPT	453.67	10.75%	348.93	7.19%	(104.74)	(23.09%)	_

	2Q22	2Q23
McKey	75.28	102.25
GFN	80.20	15.35

Share of Profit from Associates
McKey - higher export volume of
cooked chicken products.

GFN - lower selling price of domestic chicken parts.

	2Q22	2Q23
Effective Tax Rate	9.28%	10.74%

6M2023 Consolidated Income Statement



(Unit in THB million)	6M2022	%Sales	6M2023	%Sales	Change	% Change
Revenue from sales	8,227.04	100.00%	9,394.68	100.00%	1,167.64	14.19%
Cost of sales	(6,974.85)	(84.78%)	(8,354.11)	(88.92%)	1,379.25	19.77%
GROSS PROFIT	1,252.18	15.22%	1,040.57	11.08%	(211.61)	(16.90%)
Other income	196.60	2.39%	174.64	1.86%	(21.96)	(11.17%)
Gain (loss) from exchange rate	(3.98)	(0.05%)	99.19	1.06%	103.17	2,590.99%
Gain (loss) from derivative	2.33	0.03%	(23.53)	(0.25%)	(25.86)	(1,108.62%)
Selling & distribution expenses	(356.97)	(4.34%)	(282.15)	(3.00%)	(74.82)	(20.96%)
Administrative expenses	(400.44)	(4.87%)	(454.81)	(4.84%)	54.38	13.58%
Profit from operating activities	689.72	8.38%	553.90	5.90%	(135.82)	(19.69%)
Share of profit from associates	347.57	4.22%	225.49	2.40%	(122.08)	(35.12%)
Financial costs	(43.31)	(0.53%)	(53.91)	(0.57%)	10.60	24.47%
Profit before income taxes expenses	993.98	12.08%	725.48	7.72%	(268.50)	(27.01%)
Income tax expenses	(83.56)	(1.02%)	(75.35)	(0.80%)	(8.21)	(9.82%)
Profit for the periods	910.43	11.07%	650.13	6.92%	(260.29)	(28.59%)
Non-Controlling Interests	(1.02)	(0.01%)	(3.04)	(0.03%)	2.02	197.01%
Net profit for shareholder of GFPT	909.40	11.05%	647.10	6.89%	(262.31)	(28.84%)

	6M22	6M23
McKey	166.20	221.41
GFN	181.37	4.08

Share of Profit from Associates
McKey - higher export volume of
cooked chicken products.
GFN - lower selling price of

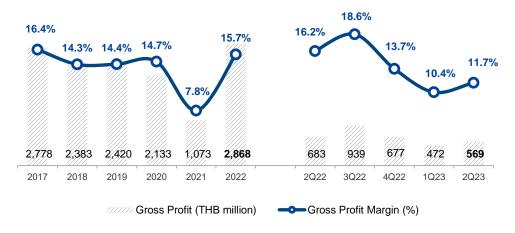
	6M22	6M23
Effective Tax Rate	8.41%	10.39%

domestic chicken parts.

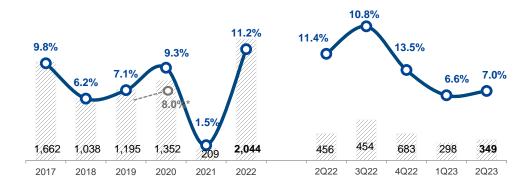
2Q2023 Financial Results



Gross Profit & GP Margin (%)



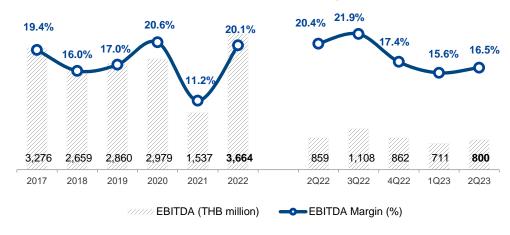
Net Profit & NP Margin (%)



Net Profit (THB million) Net Profit Margin (%)

Remark: * Net Profit Margin exclude compensation claims from fire accident in amount of THB 199 million

EBITDA & EBITDA Margin (%)



Foreign Exchange Rate

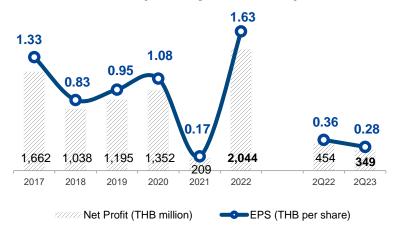


Source: Bank of Thailand (Update: Jul 2023)

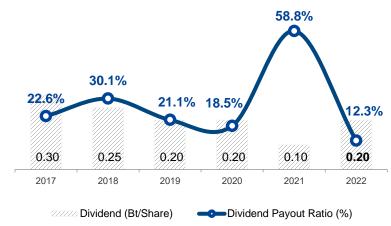
2Q2023 Financial Results



EPS (THB per share)



Dividend & Dividend Payout Ratio (%)



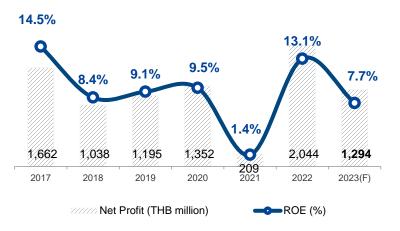
Remark: Dividend Payout Ratio (%) calculated from net profit of consolidated financial statement

Return on Asset (%)



Remark: 2023(F) figure is annualized based on 6M2023 data.

Return on Equity (%)



Remark: 2023(F) figure is annualized based on 6M2023 data.



Selected Items (Unit in THB million)	Y2022	Jun 2023	Change	% Change
Cash and Cash Equivalents	1,258.57	1,379.39	120.82	9.60%
Trade and Other Receivables	1,012.35	1,159.18	146.82	14.50%
Inventories	3,320.29	3,600.34	280.05	8.43%
Current Biological Assets	689.28	645.57	(43.71)	(6.34%)
Other Current Assets	40.38	41.97	1.59	3.94%
TOTAL CURRENT ASSETS	6,320.87	6,826.44	505.57	8.00%
Investment in Associated Companies	3,939.35	4,102.03	162.68	4.13%
Biological Assets	673.44	665.02	(8.42)	(1.25%)
Investment Property	335.25	368.64	33.39	9.96%
Property, Plant and Equipment	11,553.64	11,905.69	352.05	3.05%
Right-of-Use Assets	335.03	323.39	(11.64)	(3.47%)
Deferred Tax Assets	126.23	130.36	4.13	3.27%
Other Non-Current Assets	130.97	103.55	(27.42)	(20.93%)
TOTAL NON-CURRENT ASSETS	17,093.91	17,598.69	504.78	2.95%
TOTAL ASSETS	23,414.78	24,425.13	1,010.35	4.32%



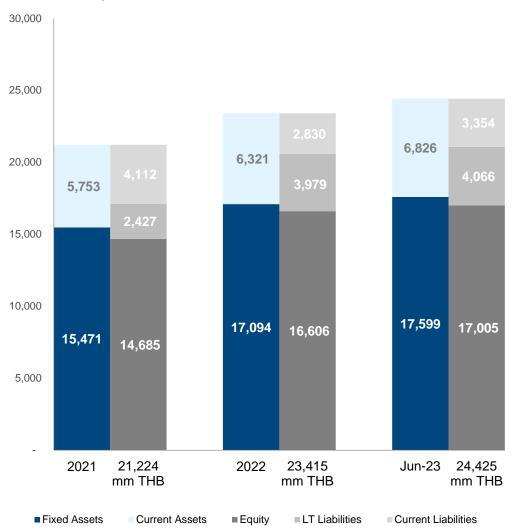
Selected Items (Unit in THB million)	Y2022	Jun 2023	Change	% Change
Short - Term Loans from Financial Institutions	1,320.00	1,715.43	395.43	29.96%
Short - Term Loans from Related Persons	-	30.00	30.00	100.00%
Trade and Other Payables	1,112.89	1,268.38	155.49	13.97%
Current Portion of Long-Term Loans from RPT	200.00	200.00	-	-
Other Current Liabilities	196.92	140.01	(56.91)	(28.90%)
TOTAL CURRENT LIABILITIES	2,829.82	3,353.82	524.01	18.52%
Long-Term Loans from RPT	2,980.00	3,080.00	100.00	3.36%
Lease Liabilities	311.56	303.17	(8.40)	(2.69%)
Employee Benefit Obligations	581.88	582.32	0.44	0.08%
Other Non-Current Liabilities	105.39	100.48	(4.91)	(4.66%)
TOTAL NON-CURRENT LIABILITIES	3,978.83	4,065.97	87.13	2.19%
TOTAL LIABILITIES	6,808.65	7,419.79	611.14	8.98%
TOTAL SHAREHOLDERS' EQUITY	16,606.13	17,005.34	399.21	2.40%
TOTAL LIABILITIES AND SHAREHOLDERS' EQUITY	23,414.78	24,425.13	1,010.35	4.32%



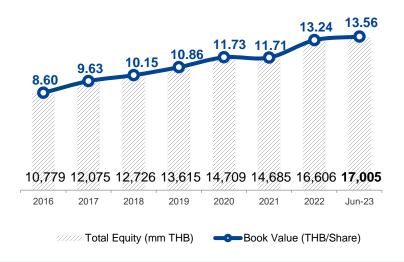
Selected Items (Unit in THB million)	2Q2022	2Q2023	Change	% Change
EBIT	523.16	421.93	(101.23)	(19.35%)
Depreciation - Grandparent & Parent Chickens	156.29	184.02	27.73	17.74%
Depreciation & Amortization	179.38	194.11	14.74	8.22%
EBITDA	858.83	800.06	(58.76)	(6.84%)
Net Cash Received from Operating Activities	1,187.38	710.81	(476.57)	(40.14%)
Net Cash Used in Investing Activities	(659.42)	(801.77)	142.35	21.59%
Net Cash Received from (Used in) Financing Activities	(9.18)	211.52	220.70	2,405.14%
Effect of F/X Changes on Cash and Cash Equivalents	(0.84)	0.26	1.10	131.15%
Increase in Cash	517.95	120.82	(397.13)	(76.67%)
Cash at the Beginning Balance	962.73	1,258.57	295.84	30.73%
Cash at the Ending Balance	1,480.68	1,379.39	(101.29)	(6.84%)







Book Value (THB per share)



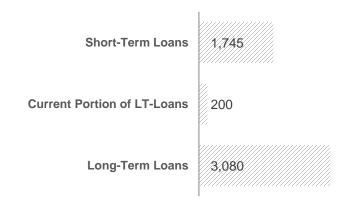
Note:

- As of June 30, 2023, total assets equal to THB 24,425.13 million including THB 6,826.44 million in current assets, THB 11,905.69 million in PP&E, THB 4,102.03 million in investments in associated companies, THB 665.02 million in biological assets.
- Total assets increased in amount of THB 1,010.35 million or 4.32% up from increased in PP&E of THB 352.05 million and increased in inventories of THB 280.05 million.

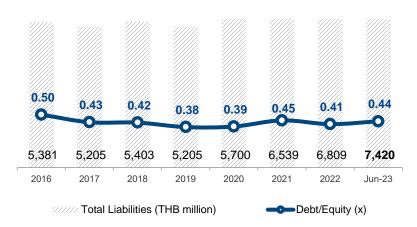
2Q2023 Financial Results



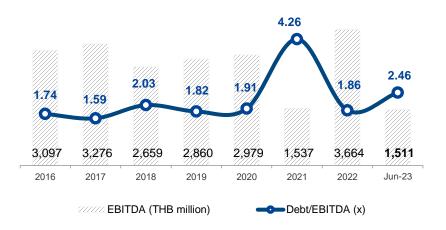
2Q2023 Interest-Bearing Debt = THB 5.03 billion



Debt to Equity (Time)



Debt to EBITDA (THB million)

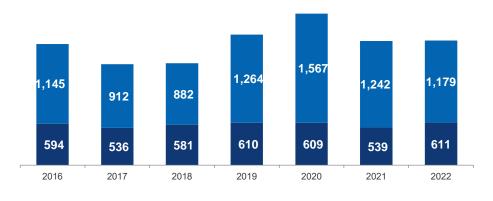


Note:

- As of June 30, 2023, the consolidated total liabilities was THB 7.42 billion comprising of non-interest-bearing liabilities of THB 2.39 billion and interest-bearing debt in amount of THB 5.03 billion.
- The interest-bearing debt consisted of short-term loans of THB 1.75 billion, current portion of long-term loans of 0.20 billion, and long-term loans of THB 3.08 billion.
- All loans are in THB currency only. The Company has no exposure in foreign currency borrowings.

Capital Expenditure

Investment (million THB)



■ Breeder Stocks ■ Fixed Assets

Y2023 Capital Expenditure

1-1.2 Billion

- Broiler Farm
- Breeder Farm
- Primary Plant





Market Outlook and Trend

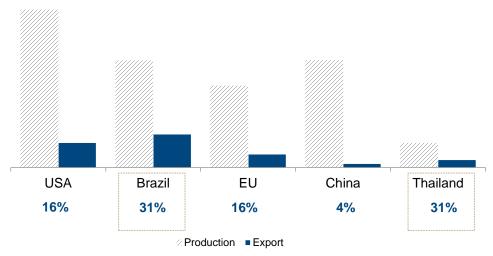
Global Broiler Meat Market



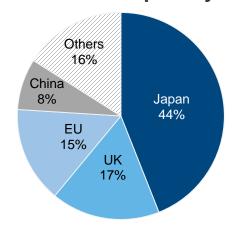
THAILAND

- > The 6th Global Chicken Producer
 - 2022 broiler production = 3,300,000 tons
- > The 4th Global Chicken Exporter
 - 2022 broiler meat export = 1,021,000 tons

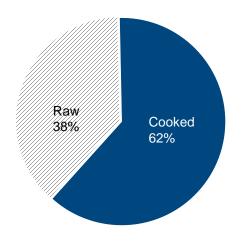
Broiler Meat Production & Export Selected Countries (2022)



Thai Broiler Export by Market



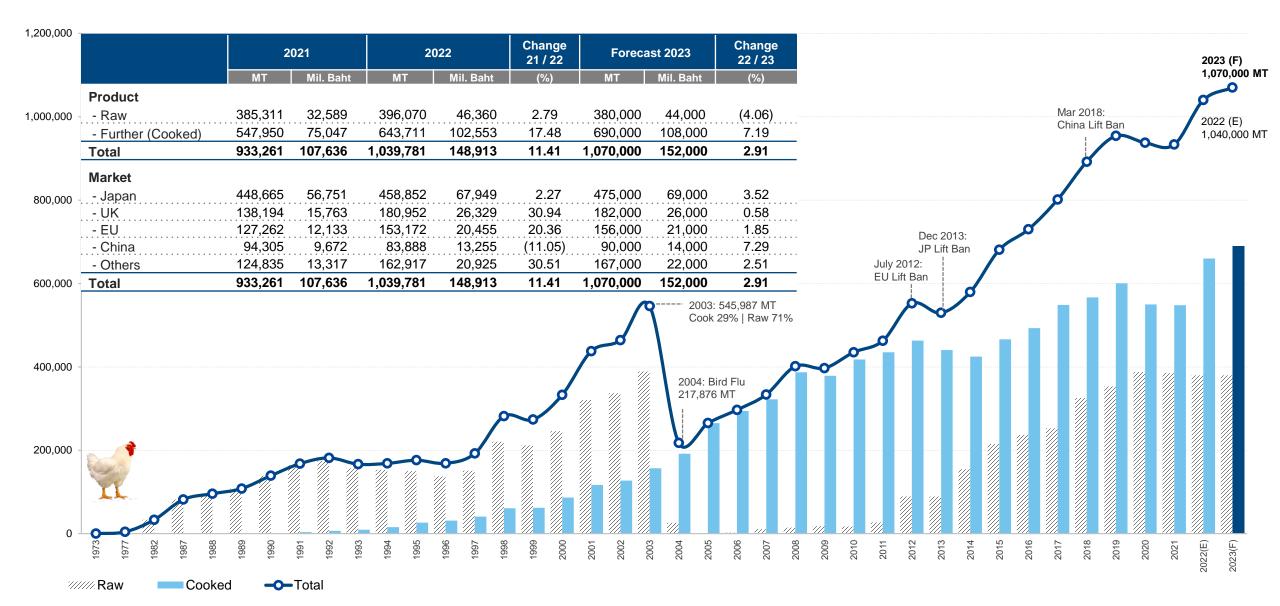
Thai Broiler Export by Market



Source: USDA (Update: Jul 2023) and Thai Broiler Processing Exporters Assoc. (Update: Jul 2023)

50 Years of Thai Chicken Meat Export

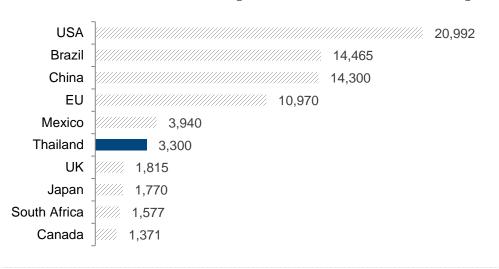




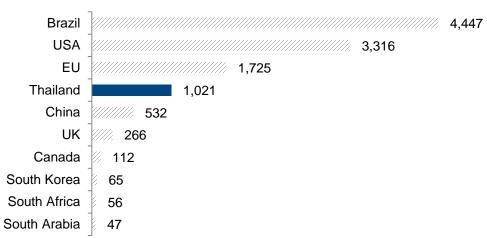
Global Broiler Meat Market



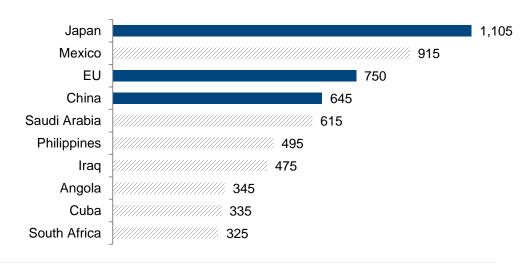
Global Production [Y2022 = 102,059,000 tons]




Global Export [Y2022 = 13,526,000 tons]



Global Import [Y2022 = 11,106,000 tons]



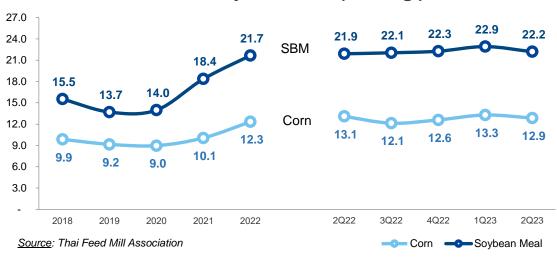
Global Consumption [Y2022 = 99,582,000 tons]



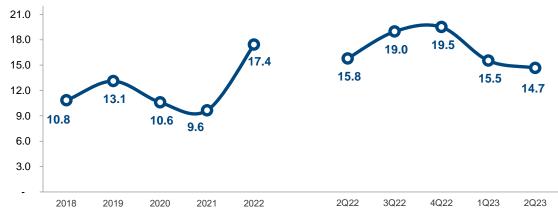
Commodity Price



Corn & Soybean Meal (THB/Kg.)

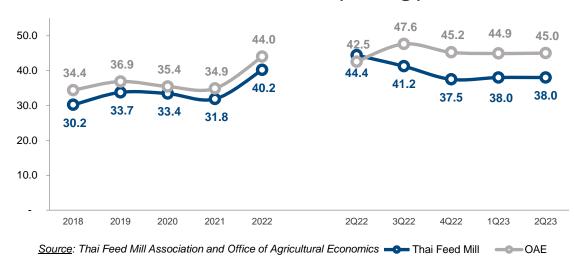


Day-Old-Chick (THB/chick)

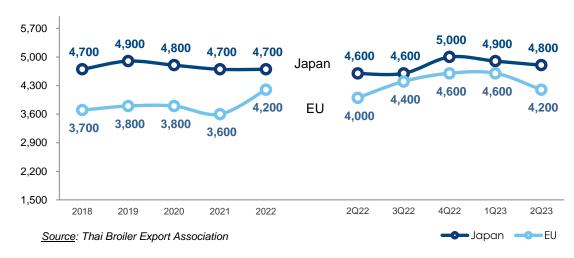


Source: Thai Feed Mill Association

Broiler at Farm Gate (THB/Kg.)



Chicken Export (USD/ton)



Supporting & Risk Factors

- Economic & Covid-19 Recovery
- Tourism & Travel
- Fast Food and Street Food Restaurants
- New Export Market (Middle East)
- BREXIT

- High Feed Commodity Price
- Fuel Cost
- Exchange Rate Fluctuation
- New Variants of Covid-19
- Avian Flu Outbreak



2023 Guidance



	2023 Guidance
Revenue	5-8% growth from 2022 sales
Gross Profit Margin	11.0% - 12.0%
SG&A	8.0% - 8.5%
Financial Cost	1.5% - 2.5%
Effective Tax Rate	13% - 15%
CAPEX	THB 1 - 1.2 billion

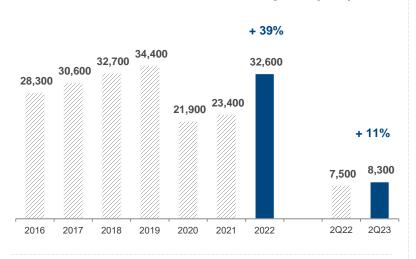


Key Statistics

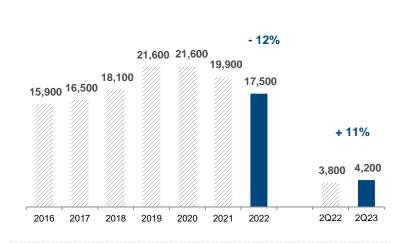
Key Statistics: Chicken Processing and Feed Business



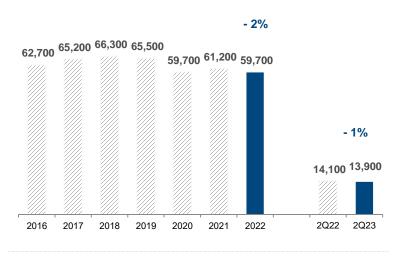




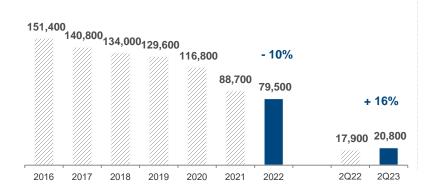
Chicken Meat Indirect Export (MT)



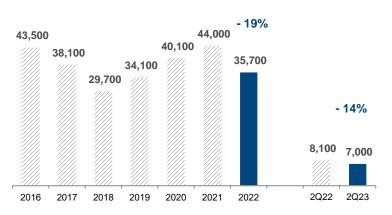
Chicken Meat Domestic (MT)



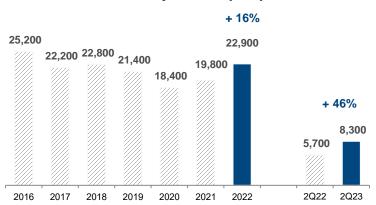
Animal Feed (MT)



Aqua Feed (MT)



Shrimp Feed (MT)







Question & Answer





THANK YOU

INVESTOR RELATIONS DEPARTMENT

www.gfpt.co.th

Dr. Jutamas Ingpochai jutamas@gfpt.co.th T +66 2 473 8000 ext. 1822 Veera Titayangkaruvong veera-tita@gfpt.co.th T +66 2 473 8000 ext. 1802